
# Internal Quality Assurance Cell (IQAC) and Submission of Annual Quality Assurance Report (AQAR) 2016-17



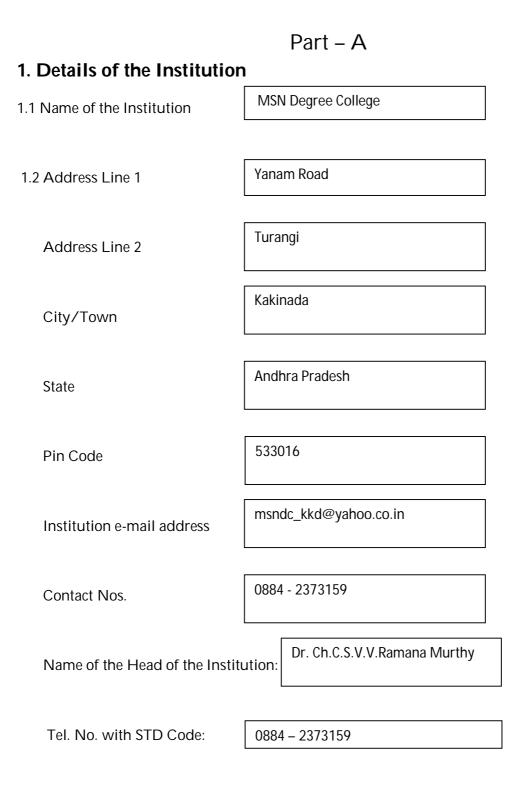
## M.S.N. DEGREE COLLEGE, KAKINADA

NAAC – 'B' Grade Yanam Road, Turangi, Kakinada - 533016. Phone : 0884 – 2373159 Fax No: 0884 – 2373159

Email for College : msndc\_kkd@yahoo.co.in Email for IQAC : iqac@msndc.in Website : www.msndc.in

## The Annual Quality Assurance Report (AQAR) of the IQAC

All NAAC accredited institutions will submit an annual self-reviewed progress report to NAAC, through its IQAC. The report is to detail the tangible results achieved in key areas, specifically identified by the institutional IQAC at the beginning of the academic year. The AQAR will detail the results of the perspective plan worked out by the IQAC.



Mobile:	+91 94400 41519	
Name of the IQAC Co-ordinator	Sri P. Visweswar	
Mobile:	+91 99890 33069	
IQAC e-mail address:	msndc.kkd@gmail.com	

1.3 NAAC Track ID (For ex. MHCOGN 18879)\_\_\_\_\_

1.4 Website address:

www.msndc.in

Web-link of the AQAR:

http://www.msndc.in/AQAR201617.pdf

1.5 Accreditation Details

SI. No.	Cycle	Grade	CGPA	Year of Accreditatio n	Validity Period
1	1 <sup>st</sup> Cycle	В	71.10	2007	2007-2012
2	2 <sup>nd</sup> Cycle				
3	3 <sup>rd</sup> Cycle				
4	4 <sup>th</sup> Cycle				

1.6 Date of Establishment of IQAC :	DD/MM/YYYY	01.06.2008
-------------------------------------	------------	------------

1.7 AQAR for the year

2016-17

1.8 Details of the previous year's AQAR submitted to NAAC after the latest Assessment and Accreditation by NAAC ((for example AQAR 2010-11submitted to NAAC on 12-10-2011)

- i. AQAR 2011-12 (DD/MM/YYYY)
- ii. AQAR2012-13(DD/MM/YYYY)
- iii. AQAR2013-14 : 04.08.2014
- iv. AQAR2014-15: 22.09.2015

1.9 Institutional Status
University State 🗸 Central Deemed Private
Affiliated College Yes 🖌 No
Constituent College Yes 🗸 No
Autonomous college of UGC Yes No 🗸
Regulatory Agency approved Institution Yes No
(eg. AICTE, BCI, MCI, PCI, NCI)
Type of Institution Co-education
Urban Rural 🗸 Tribal 🗌
Financial Status Grant-in-aid 🗸 UGC 2(f) 🖌 UGC 12B 🗸
Grant-in-aid + Self Financing Totally Self-financing
1.10 Type of Faculty/Programme
Arts 🖌 Science 🗸 Commerce 🖌 Law 🗌 PEI (Phys Edu)
TEI (Edu) Engineering Health Science Management
Others (Specify)
1.11 Name of the Affiliating University <i>(for the Colleges)</i> Adikavi Nannaya University, Rajamahendravaram

1.12 Special status conferred by Central/ State Government-- UGC/CSIR/DST/DBT/ICMR etc

Autonomy by State/Central Govt. / Uni	iversity _	
University with Potential for Excellence	-	UGC-CPE -
DST Star Scheme	-	UGC-CE -
UGC-Special Assistance Programme	-	DST-F
UGC-Innovative PG programmes	-	Any other (Specify) -
UGC-COP Programmes	-	

## 2. IQAC Composition and Activities

2.1 No. of Teachers	05
2.2 No. of Administrative/Technical staff	01
2.3 No. of students	02
2.4 No. of Management representatives	01
2.5 No. of Alumni	02
2. 6 No. of any other stakeholder and	01
community representatives	
2.7 No. of Employers/ Industrialists	01
	[]
2.8 No. of other External Experts	01

2.9 Total No. of members	14	
2.10 No. of IQAC meetings held	02	
2.11 No. of meetings with various stakeholders	s: No. [	- Faculty
Non-Teaching Staff Students -	Alur	nni - Others -
2.12 Has IQAC received any funding from UG If yes, mention the amount 2.13 Seminars and Conferences (only quality re		Yes No 🗸
(i) No. of Seminars/Conferences/ Worksł	nops/Symposia orga	anized by the IQAC
Total Nos International	National	State Institution -
<ul> <li>(ii) Themes</li> <li>2.14 Significant Activities and contributions matrix</li> </ul>	ade by IOAC	
Institution Level Academic Audit Cell was		monthly quality report
from every lecturer.		,
This practice is prized by the Regional Join	t Director of Higher Ed	ducation in his visit.
L		

## 2.15 Plan of Action by IQAC/Outcome

The plan of action chalked out by the IQAC in the beginning of the year towards quality enhancement and the outcome achieved by the end of the year \*

Plan of Action	Achievements
Following University Academic Calendar	

\* Attach the Academic Calendar of the year as Annexure.

2.16 Whether the AQAR was placed in statutory body Yes 🖌 No 🗌			
Management  Syndicate Any other body			
Provide the details of the action taken			
Office Automization is done and Library Automization is done.			
Short Term computer course was started.			
Short Term Communication Skills was started.			
Jawahar Knowledge Centre (JKC) was started and JKC Lab with Internet Facility.			
Career Guidance Cell in functioning effectively and giving coaching for PG CETs and Competitive Examinations.			
We taking MOU with Manikireddy Health Care Foundation and another			

## Criterion – I

## 1. Curricular Aspects

Level of the Programme PhD	Number of existing Programme s	Number of programmes added during the year	Number of self-financing programmes	Number of value added / Career Oriented programmes
PG				
UG	3			
PG Diploma				
Advanced				
Diploma				
Diploma				
Certificate		1		
Others				
Total	3	1		
Interdisciplinary				
Innovative				

1.1 Details about Academic Programmes

1.2 (i) Flexibility of the Curriculum: CBCS/Core/Elective option / Open options (ii) Pattern of programmes:

	Pattern	Number of programmes
	Semester	3
	Trimester	
	Annual	-
1.3 Feedback from stakeholders* (On all aspects)	Alumn 🖌 Pare	ents 🖌 Employers Student 🗸
Mode of feedback :	Online Ma	nual 🖌 Co-operating schools (for PEI)
*DI II I I I I I		

\*Please provide an analysis of the feedback in the Annexure

1.4 Whether there is any revision/update of regulation or syllabi, if yes, mention their salient aspects.

## As usual CBSC Syllabi for All Three Year students

1.5 Any new Department/Centre introduced during the year. If yes, give details.

NO

## Criterion – II

## 2. Teaching, Learning and Evaluation

2.1 Total No. of permanent faculty	Total	Asst. Professors	Associate Professors	Professors	Others
	10	07	02	-	01

2.2 No. of permanent faculty with Ph.D. 05

2.3 No. of Faculty Positions Recruited (R) and Vacant (V) during the year

Asst.		Associ	ate	Profes	ssors	Other	S	Total	
Profes	ssors	Profess	sors						
R	V	R	V	R	V	R	V	R	V
0	-							0	-

2.4 No. of Guest and Visiting faculty and Temporary faculty

06

2.5 Faculty participation in conferences and symposia:

No. of Faculty	International level	National level	State level
Attended	5	8	3
Presented	2	3	1
Resource	2		
Persons	2		

2.6 Innovative processes adopted by the institution in Teaching and Learning:

220

Using LCD Projectors, Using ICT

2.7 Total No. of actual teaching days during this academic year

2.8	Examination/ Evaluation Reforms initiated by
	the Institution (for example: Open Book Examination, Bar Coding,
	Double Valuation, Photocopy, Online Multiple Choice Questions)

NIL

- 2.9 No. of faculty members involved in curriculum 05 restructuring/revision/syllabus development
  - as member of Board of Study/Faculty/Curriculum Development workshop
- 2.10 Average percentage of attendance of students

## 2.11 Course/Programme wise

distribution of pass percentage :

Title	Total no. of	Division					
of the	students						
Programme	appeared	Distinction %	Ι%	II %	III %	Pass %	
B.A.	34	0%	0%	15%	<mark>0%</mark>	<mark>15%</mark>	
B.Com	34	0%	25%	25%	0%	50%	
B.Sc. (MPC)	7	0%	10%	0%	0%	10%	
B.Sc.(CBZ)	3	0%	0%	0%	0%	0%	

2.12 How does IQAC Contribute/Monitor/Evaluate the Teaching & Learning processes :

- Motivating the teachers towards implementing new strategies of teaching-learning • processes
- Suggestions are sought from the Faculty members during regular staff meetings
- Feedback is collected from the student teachers
- Motivating all the departments to organize national seminars. •
- 2.13 Initiatives undertaken towards faculty development

Faculty / Staff Development Programmes	Number of faculty benefitted
Refresher courses	
UGC – Faculty Improvement Programme	
HRD programmes	
Orientation programmes	
Faculty exchange programme	
Staff training conducted by the university	
Staff training conducted by other institutions	
Summer / Winter schools, Workshops, etc.	
Others	





## 2.14 Details of Administrative and Technical staff

Category	Number of Permanent Employees	Number of Vacant Positions	Number of permanent positions filled during the Year	Number of positions filled temporarily
Administrative Staff	06			02
Technical Staff				02

## Criterion – III

## 3. Research, Consultancy and Extension

3.1 Initiatives of the IQAC in Sensitizing/Promoting Research Climate in the institution

- By sharing the information about the upcoming Conferences, Seminars, and Workshops etc. among the staff.
- To encourage the staff to apply for Minor / Major Projects

#### 3.2 Details regarding major projects

	Completed	Ongoing	Sanctioned	Submitted
Number				
Outlay in Rs. Lakhs				

#### 3.3 Details regarding minor projects

	Completed	Ongoing	Sanctioned	Submitted
Number				
Outlay in Rs. Lakhs				

#### 3.4 Details on research publications

	International	National	Others
Peer Review Journals			
Non-Peer Review Journals			
e-Journals			
Conference proceedings			

#### 3.5 Details on Impact factor of publications:

Range

Average	ì
---------	---

h-index

Nos. in SCOPU

3.6 Research funds sanctioned and received from various funding agencies, industry and other organisations

Nature of the Project	Duration Year	Name of the funding Agency	Total grant sanctioned	Received
Major projects				
Minor Projects				
Interdisciplinary Projects				
Industry sponsored				
Projects sponsored by the				
University/ College				
Students research				

(other than compulsory by the University)Any other(Specify)<								
Total								
3.7 No. of books published i) With ISBN No Chapters in Edited Books								
3.8 No. of University Departments receiving funds from								
UGC-SAP _ CAS _ DST-FIS _ DPE _ DBT Scheme/funds _								
3.9 For colleges Autonom _ CPE _ DBT Star Scheme _ INSPIRE _ CE _ Any Other (specify _								
3.10 Revenue generated through consultancy -								
3.11 No. of conferences Level International National State University	College							
organized by the Number	-							
Institution Sponsoring	-							
agencies								

3.12 No. of faculty served as experts, chairpersons or resource persons 01

3.13 No. of collaborations	International	-	National	-	Any other	-	
----------------------------	---------------	---	----------	---	-----------	---	--

02

3.14 No. of linkages created during this year

#### 3.15 Total budget for research for current year in lakhs :

From Funding agency	у [	-	From Management of University/College	-
Total	-			

3.16 No. of patents received this year

Type of Patent		Number
National	Applied	-
	Granted	-
International	Applied	-
	Granted	-
Commercialised	Applied	-
	Granted	-

3.17 No. of research awards/ recognitions received by faculty and research fellows Of the institute in the year

Total	International	National	State	University	Dist	College
01	-	-	01	-	-	-

3.18 No. of faculty from the Institution who are Ph. D. Guides	3	
and students registered under them	4	

3.19 No. of Ph.D. awarded by faculty from the Institution

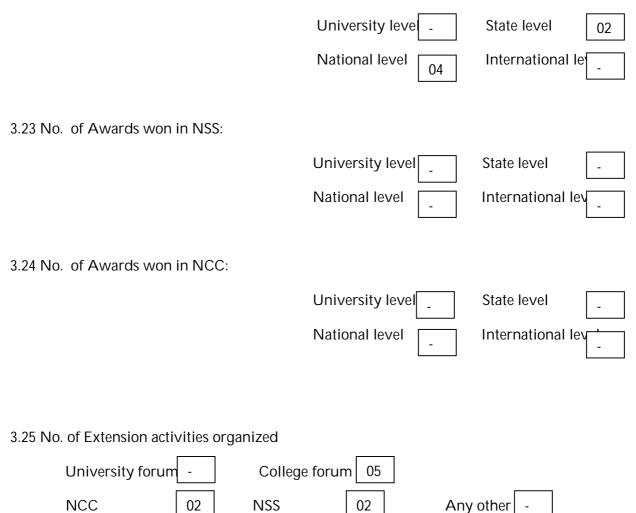
3.20 No. of Research scholars receiving the Fellowships (Newly enrolled + existing ones)

\_

JRF -	SRF -	Project Fellows _	Any other	
3.21 No. of students Part	icipated in NSS e	vents:		
		University level 02	State level 03	
		National level 02	International lev _	

-

3.22 No. of students participated in NCC events:



3.26 Major Activities during the year in the sphere of extension activities and Institutional Social Responsibility

• Social Economic Status Survey, Plantation, Voter ID Cards Appling of our adopted village Mahalakshmi Nagar, Blood Donation Camps in various Places, Blood Grouping, Yoga Training Programes

## Criterion – IV 4. Infrastructure and Learning Resources

4.1 Details of increase in infrastructure facilities:

Facilities	Existing	Newly created	Source of Fund	Total
Campus area	14.86(Acers)	-	-	14.86 (Acers)
Class rooms	09	-	-	09
Laboratories	08	-	-	08
Seminar Halls	-	01	-	-
No. of important equipments purchased (≥ 1-0 lakh) during the current year.	-	-	-	-
Value of the equipment purchased during the year (Rs. in Lakhs)		-	-	-
Others	-	-	-	-

## 4.2 Computerization of administration and library

Yes, Office is Completely Automaization

### 4.3 Library services:

	Existing		Newly added		Total	
	No.	Value	No.	Value	No.	Value
Text Books	11579	88675.00	-	-	11579	88675.00
Reference Books	52	8444.00	-	-	52	8444.00
e-Books						
Journals						
e-Journals						
Digital Database						
CD & Video						
Others (specify)						

## 4.4 Technology up gradation (overall)

	Total Computers	Computer Labs	Internet	Browsing Centres	Computer Centres	Office	Depart -ments	Other s
Existing	51	01	01	-	-	01	08	01
Added	-	-	-	-	-	-	-	-
Total	51	01	01	-	-	01	08	01

4.5 Computer, Internet access, training to teachers and students and any other programme for technology upgradation (Networking, e-Governance etc.)

Yes, We were conducted a Certificate for Student and also
teachers in Fundamentals of Information Technology,
Practical Accountancy.

4.6 Amount spent on maintenance in lakhs :

i) ICT	-
ii) Campus Infrastructure and facilities	-
iii) Equipments	-
iv) Others	-
Total :	-

## Criterion – V 5. Student Support and Progression

5.1 Contribution of IQAC in enhancing awareness about Student Support Services

- Through orientation programmes.
- Through student representation in various committees.
- Through information display on website / notice board.
- Through guidance and counseling
- Through Grievance Redressal Cell mechanisms.

5.2 Efforts made by the institution for tracking the progression

- Through informal talks
- Through guidance and counseling
- Through diagnostic testing and remedial teaching
- Through Grievance Redressal Cell (Suggestion / Complaint box)

PG

-

\_

Ph. D.

\_

Others

-

UG

265

- (b) No. of students outside the state
- (c) No. of international students



No	%		No	%	
190	71.6	Men	75	28.4	Women

	Last Year				This Year						
General	SC	ST	OBC	Physically Challenged	Total	General	SC	ST	OBC	Physically Challenge d	Total
30	80	01	160	3	271	26	61	3	175	1	265

Demand ratio

Dropout %7

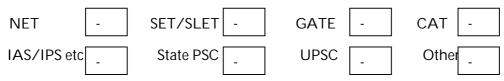
5.4 Details of student support mechanism for coaching for competitive examinations (If any)

Relevant books made available in the library

No. of students beneficiaries

265

5.5 No. of students qualified in these examinations



5.6 Details of student counselling and career guidance

•	Through orientation programmes about the structure of Degree,
	details on theory papers like core papers, method papers and
	electives.
•	Orientation to library resources and other infrastructural

- Orientation to library resources and other infrastructural resources.
- Special lectures on "better performance in examination"
- Through periodic guidance and counselling
- Through informal talks

No. of students benefitted



### 5.7 Details of campus placement

	On campus				
Number of Organizations Visited	Number of Students Participated	Number of Students Placed	Number of Students Placed		
-	-	-	-		

#### 5.8 Details of gender sensitization programmes

Women Empowerment Cell organized gender sensitization programmes by conducting different activities to enrich the gender sensitization programmes.

### 5.9 Students Activities

#### 5.9.1 No. of students participated in Sports, Games and other events

	State/ University level	-	National level	-	International level	-
	No. of students participa	ted in cu	ltural events			
	State/ University level	50	National level	-	International level	-
5.9.2	No. of medals /awards v	von by st	udents in Sports	s, Games a	and other events	
Sports	: State/ University level		] National level		International leve	
Cultura	al: State/ University lev -		National le		International le	

#### 5.10 Scholarships and Financial Support

	Number of students	Amount
Financial support from institution	06	18000/-
Financial support from government	159	618850/-
Financial support from other sources	-	-
Number of students who received International/National recognitions	-	-

### 5.11 Student organised / initiatives

Fairs	: State/ University leve -	National lev -	International -
Exhil	pition: State/ University leve 01	National lev -	International -
5.12	No. of social initiatives undertaken b	by the students 100	

5.13 Major grievances of students (if any) redressed: \_\_\_\_\_

## Criterion – VI

## 6. Governance, Leadership and Management

- 6.1 State the Vision and Mission of the institution
  - The vision of the great donor Sri. Malladi Satyalinga Naciker was to impart free education to the needy and neglected citizens of our society.
  - To make them self-reliant in both vocational and academic fields.
  - To usher in and egalitation society beyond caste distinction.
  - Conduct academic programmes to fulfil the donor's dream of "Education for All"

### 6.2 Does the Institution has a management Information System

- An administrator deputed by the management who visits the college regularly and collects the information about the college issues and conveys it to the management
- Principal involved periodically in the management meetings.

### 6.3 Quality improvement strategies adopted by the institution for each of the following:

6.3.1 Curriculum Development

• Experts from different fields invited to give lectures related to different

- 6.3.2 Teaching and Learning
  - Team Teaching (For core course)
  - Formative Peer Assessment (For Core Course)
- 6.3.3 Examination and Evaluation
  - Additional exams are taken apart from that of prescribed by the
  - Universitv for Students' Preparation.

- 6.3.4 Research and Development
  - Research Committee is formed and discussions are held from time to time.
  - Faculty motivated to pursue research and publications.
  - To encourage all the Lecturers apply Major / Minor Projects
  - Eligible Lecturers must be applied FIP
- 6.3.5 Library, ICT and physical infrastructure / instrumentation

Internet Facility is provided to all department and Library.

- 6.3.6 Human Resource Management
  - Staff sent for various types of training programme and workshopsfor enhancing their competence.
  - Work distributed as per qualifications and experience of the staff.
  - Incentive given to the staff.
- 6.3.7 Faculty and Staff recruitment
  - All the Guest Faculties must recruited time to time
- 6.3.8 Industry Interaction / Collaboration

Collaboration with UNDP, EGree Foundation.

MOU with International Tubular F&E.

6.3.9 Admission of Students

As per University Guidelines

6.4 Welfare schemes

Teaching	-
Non	-
teaching	
Students	Feeding for Poor Students
	GYM Facility
	_

for

65	Total	corpus	fund	generated
0.5	TOtal	corpus	runu	generated

6,53,236/-

6.6 Whether annual financial audit has been done	Yes	✓	No
	162		INU

6.7 Whether Academic and Administrative Audit (AAA) has been done?

Audit Type	External		Internal		
	Yes/No	Agency	Yes/No	Authority	
Academic	Yes	CCE	Yes	College	
Administrative	No	-	Yes	LF	

6.8 Does the University/ Autonomous College declares results within 30 days?

For UG Programmes

/	No	
---	----	--

For PG Programmes



6.9 What efforts are made by the University/ Autonomous College for Examination Reforms?

Yes

Yes

6.10 What efforts are made by the University to promote autonomy in the affiliated/constituent colleges?



6.11 Activities and support from the Alumni Association

- Books donated by Alumni in the Library.
- Blood grouping activites conducted Alumni

- 6.12 Activities and support from the Parent Teacher Association
  - -
- 6.13 Development programmes for support staff
  - Training Programme.
  - Linkages with Support staff of other colleges.

6.14 Initiatives taken by the institution to make the campus eco-friendly

- During the Practice Teaching and Internship Programme, students of Environment Education have conducted activities related to Environmental Awareness.
- We are organize Environmental Day on June, 6<sup>th</sup>

## Criterion – VII

## 7. Innovations and Best Practices

7.1 Innovations introduced during this academic year which have created a positive impact on the

functioning of the institution. Give details.

- Increased involvement of management members
- Taking initiative for introducing need based Certificate courses
- Enhanced collaboration with Companies
- Increased involvement of the stakeholders
- To increase the Career Development Skills to the Students.
- 7.2 Provide the Action Taken Report (ATR) based on the plan of action decided upon at the beginning of the year



7.3 Give two Best Practices of the institution (please see the format in the NAAC Self-study Manuals)

- Mid-day Feeding for Poor Students
- Motivation for Competitive Spirit
- Giving Computer Training to the Administrative Staff

#### \*Provide the details in annexure (annexure need to be numbered as i, ii, iii)

7.4 Contribution to environmental awareness / protection

- Environmental Consciousness
- Develop Eco-Club

7.5 Whether environmental audit was conducted?

~

7.6 Any other relevant information the institution wishes to add. (for example SWOT Analysis)

#### Strengths

Infrastructure :

Own Building, Land, Furniture, Lab Equipment, Computer Centralized Lab with 30 Computers,

Department having LCD Projectors, All Dept. having Internet Facility, Library

LAND

: 14. 86 acers

Building	:	Own
Others	:	Multi Zim
Student Enrolment	:	51% (intake)
Academic Programs	:	We are conducting Student Seminars, Guest Lectures from
different personalities.		
Faculty Strength	:	5 Ph.D., 2 M.Phils, 1 NET
Stake Holder Support	:	Stake holder support is good.
Equitableaccess as majority of		
students marginalized section	s :	more than 80%
Academic Achievement	:	46%
Research workdone	:	NIL
Outreach programs liberhood	:	The Community is through NSS done in neighbouring
villages.		
Employability Training	:	We are giving employability training Constable, Spoken
English, Current Affairs.		
Industrial Linkage if any	:	UNDP for Biology Students
<u>Weakness</u>		
Lack if Basic infrastructures like Modernized Class Rooms and Furniture		
Learning Resources	:	1. Insufficient Laboratories, Insufficient Library, Lack of e-
		Learning facilities in Library.
Drop Rate of Students	:	Most of the students belong to Rural Area and below
		poverty line and hence the dropouts.
Poor Communication Skills in		
English	:	1. Due to lack of ICT leaning resources like English
		language labs.
		2. The Students are come from rural background areas
Opportunities:		
Increased Enrollment	:	By publishing in the Newspapers, Local TV Channels and
		distributing the phamplets
Enhancement of Employability	y :	By giving coaching student in trust areas.
Arrest of Dropout rates	:	By extending financial support.
Quality Education	:	We are using Visual Aids and giving the remedial coaching
		etc.,
Scope to evolve as a premier		
institution in the area	:	60%

#### Treats:

We have Multi Zim and all extra facilities but we have no Indore auditorium. Most of the students are coming from Rural areas and uneducated family.

#### Methodology used for SWOT

- 01. To improve the quality of education feedback from students regarding teaching of lecturers.
- 02. Self appraisal from Lecturers

### 8. Plans of institution for next year

- 01. The College plan to introduce some short term Add on Course and Job Oriented Course.
- 02. The College plan to introduce PG Courses in Chemistry and Commerce.
- 03. The College plan to Develop Centralized Library.
- 04. Independent Internet Center for Students be established.
- 05. We are planning to introduce Bus Facility to the students.
- 06. A centre for training the students for Competitive Exams may be introduced.
- 07. Separate Science Laboratories in sufficient class rooms will be constructed.

\*\*\*

- 08. We plan to MOU with Local Industries.
- 09. We plan to introduce NCC Army wing.

Name: P. Visweswar

Name: Dr.Ch.C.S.V.V.Ramana Murthy

P.Vom

Signature of the Coordinator, IQAC

Conser lower Mustay

Signature of the Chairperson, IQAC